Supplement of Hydrol. Earth Syst. Sci., 21, 5273–5291, 2017 https://doi.org/10.5194/hess-21-5273-2017-supplement © Author(s) 2017. This work is distributed under the Creative Commons Attribution 3.0 License.





Supplement of

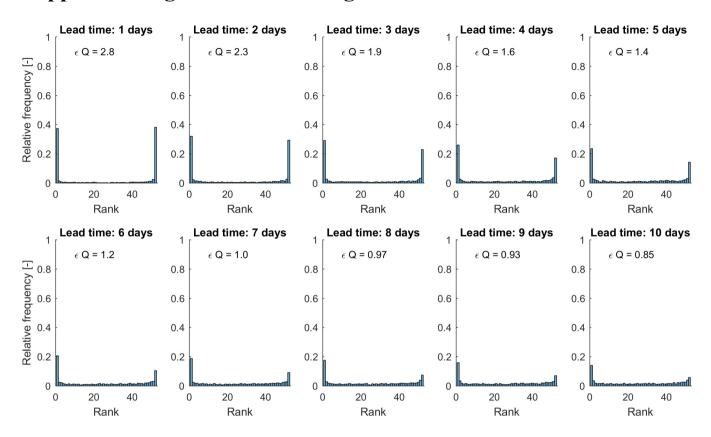
Performance of ensemble streamflow forecasts under varied hydrometeorological conditions

Harm-Jan F. Benninga et al.

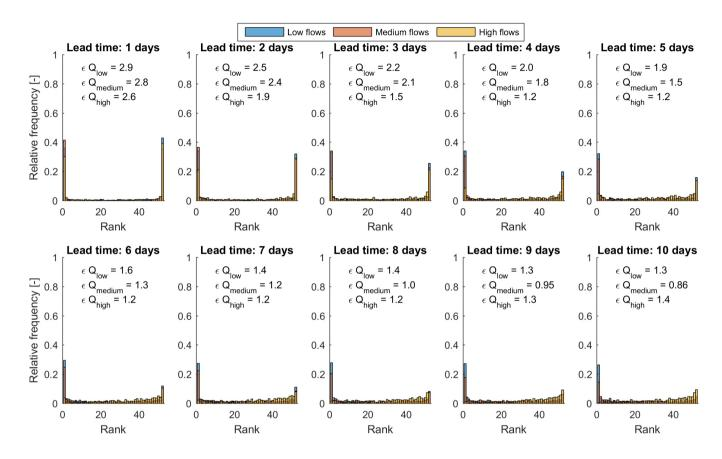
Correspondence to: Harm-Jan F. Benninga (h.f.benninga@utwente.nl)

The copyright of individual parts of the supplement might differ from the CC BY 3.0 License.

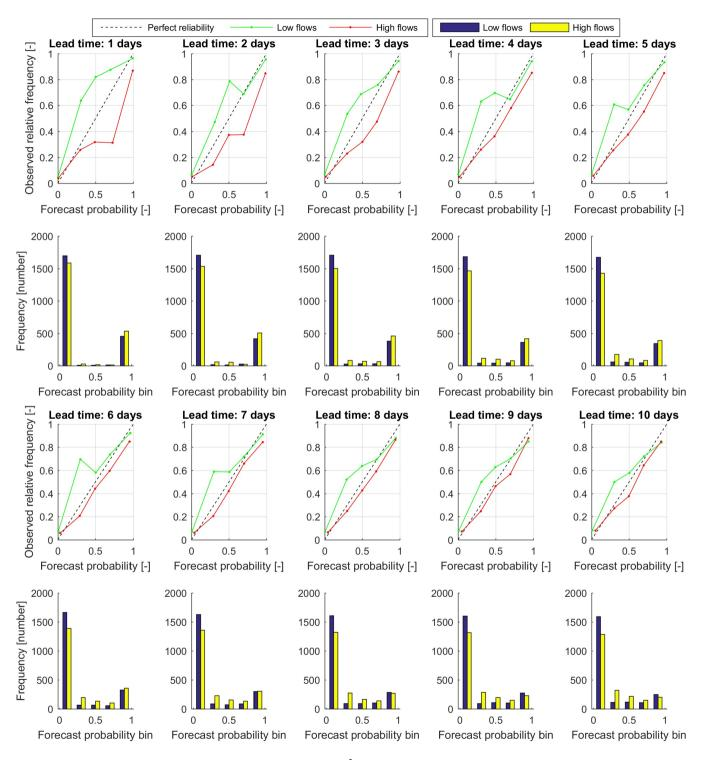
Supplement Figure 1: Rank histograms of the streamflow forecasts



Supplement Figure 2: Rank histograms of the streamflow forecasts for the different flow forecast categories



Supplement Figure 3: Reliability diagrams and histograms of sample size per bin



Supplement Figure 4: Relative operating characteristic curves

